LEARN CHTR EXCEL

MY VOICE, MY SCHOOL Parent/Guardian Survey 2014 Report

HOW TO READ THIS REPORT

Scale Color Codes (e.g. dark green ="Completely") I have opportunities to participate in making decisions that affect the whole school Survey Item Some Each unit approx 5% 45 34 11 6 3 %

MEASURE SCORES

- Scores are calculated by aggregating the response items in that measure, giving more weight to those reponse items that are harder to agree with.
- Because schools are compared to other schools in the district, performance may be labeled "weak" despite having a majority of positive responses to individual items.

SCORE SCALE 80-100 VERY STRONG 60-79 STRONG 40-59 NEUTRAL 20-39 WEAK

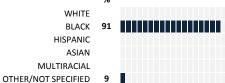
0-19 VERY WEAK

RESPONSE RATE

My School's Response Rate 68%

- Results not reported for schools with a response rate less than 30%.
- Results not reported for subgroups of less than 10; however, subgroup responses are included in school's aggregate ("All") results.
- Response rate estimated by dividing the school's April 2014 enrollment by total number of children parents report having at the school.

SURVEYED PARENT RACE



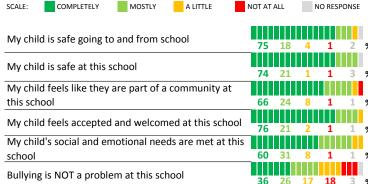
SCHOOL RECOMMENDATION

My School's Average Score

8.9

SCHOOL SAFETY

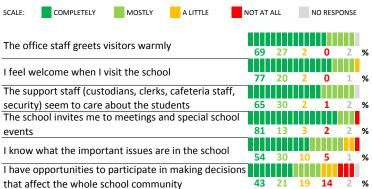
How much do you agree with the following statements about your child's school?



SCHOOL COMMUNITY

My School's Score	60	STRONG
-------------------	----	--------

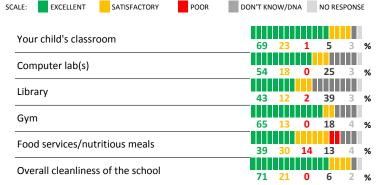
How much do you agree with the following statements about your child's school?



QUALITY OF FACILITIES

My School's Score	77	STRONG
-------------------	----	--------

How would you rate the quality of the following facilities at your school?



PARENT-TEACHER PARTNERSHIP

My School's Score	53	NEUTRAL
-------------------	----	---------

iviy School's Score	25	NEUTRAL			
How much do you agree with the following statements about your child's					
teacher?					
SCALE: COMPLETELY MOSTLY A LITTLE	NOT AT	ALL	NO F	RESPONS	E
The teacher(s) respects me					
The teacher(s) respects the		14	0 :	2	%
The teacher(s) does his or her best to help my chi	ld 📗				
learn	79	18	2 (2	%
The teacher(s) always has my child's best interest	in				
mind	76	19	2 :	3	%
I am comfortable sharing my concerns with this					
teacher(s)	82	12	4 (2	%
My child can learn a lot from this teacher(s)					
		16	3 :	2	%
My child will be more successful as an adult becau	use				
of this teacher(s)	56	29	10 :	1 3	%
The teacher(s) let me know what they are working	g				
on in class	66	23	7 2	2 2	%
The teacher(s) contacts me personally to discuss i	my				
child (strengths, weaknesses)	65	16	9 8	3 2	%
The teacher(s) provides suggestions for how to					
support my child in school	66	18	9 (5 2	%

ADDITIONAL ITEMS

400048

How much do you agree with the following statements?

SCALE: COMPLETELY MOSTLY A LITTLE	NOT AT ALL NO RESPONSE	
I'm happy with my child's summer learning		
opportunities.	43 25 10 17 5 %	
I feel like grading practices in this school are fair		
	54 33 8 2 3 %	
The children at this school respect the school staff		
The children at this school respect the school stan	55 39 3 1 2 %	

Network - Charter



School ID -